
Seeing is Believing: Generating and Detecting Fakes



Bernadette by Stephen Molyneaux



http://www.flickr.com/photos/kjmeow/2320759 046/

Computational Photography Derek Hoiem, University of Illinois

Kinds of fakes

• Synthetic images

Danger Level

Yellow: Hard to make, easy to detect automatically

- Manipulated images
 - Photoshop
 - Image-based relighting, etc.

• Deep fakes

Orange: Easy to make for images, hard for video; harder to detect automatically

Red: Very easy to make for images or video; hard to detect automatically

CG vs. Real: Can you do it?

- <u>http://area.autodesk.com/fakeorfoto/</u>
- I can't! (I got 2/10 this time)

CG vs. Real -- Why It Matters: Crime

- 1996 Child Pornography Prevent Act made certain types of "virtual porn" illegal
- Supreme court over-ruled in 2002
- To prosecute, state needs to prove that child porn is not computer-generated images



Real Photo



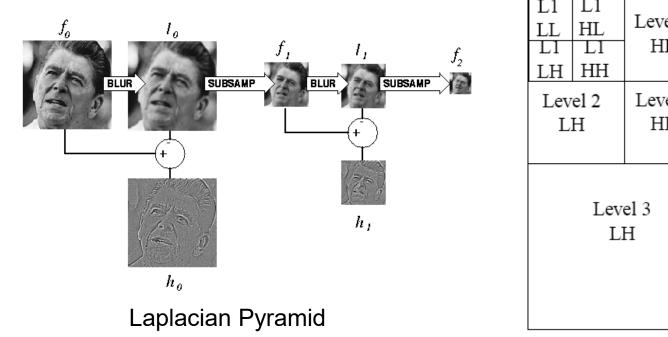
CG

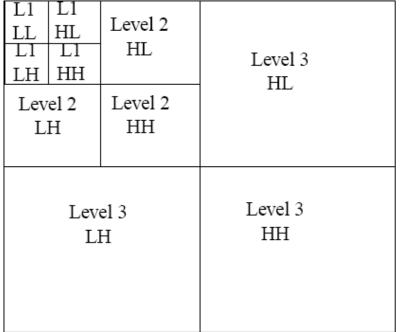
Automatically Detecting CG

- Sketch of approach
 - Intuition: natural images have predictable statistics (e.g., power law for frequency); CG images may have different statistics due to difficulty in creating detail
 - Decompose the image into wavelet coefficients and compute statistics of these coefficients

2D Wavelets

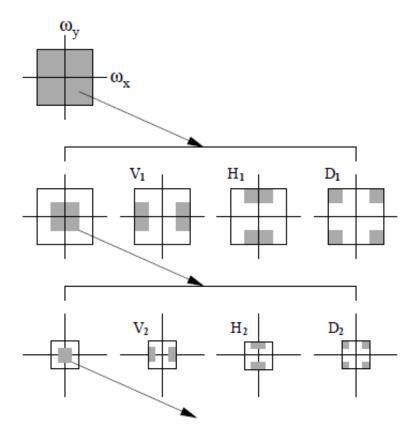
Kind of like the Laplacian pyramid, except broken down into horizontal, vertical, and diagonal frequency





Wavelet Pyramid

2D Wavelet Transform






Illustration of procedure

Wavelet decomposition of disc image

Figure from Lyu and Farid 2005: "How Realistic is Photorealistic?"

Automatically Detecting CG

- Sketch of approach
 - Intuition: natural images have predictable statistics (e.g., power law for frequency); CG images may have different statistics due to difficulty in creating detail
 - Decompose the image into wavelet coefficients and compute statistics of these coefficients
 - Train a classifier to distinguish between CG and Real based on these features
 - Train RBF SVM with 32,000 real images and 4,800 fake images
 - Real images from http://www.freefoto.com
 - Fake images from <u>http://www.raph.com</u> and <u>http://www.irtc.org/irtc/</u>


Lyu and Farid 2005: "How Realistic is Photorealistic?"

Results

- 98.8% test accuracy on real images
- 66.8% test accuracy on fake images
- 10/14 on fakeorfoto.com

Results

• Fake-or-photo.com: Correct

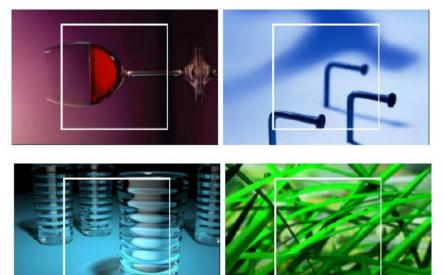


Lyu and Farid 2005: "How Realistic is Photorealistic?"

Results

• Fake-or-photo.com: Wrong

Real photos misclassified as CG



CG misclassified as real photos

Lyu and Farid 2005: "How Realistic is Photorealistic?"

Detecting Forgery -- Why It Matters: Trust

Examples collected by Hany Farid: <u>http://www.fourandsix.com/photo-tampering-history/</u>



Iconic Portrait of Lincoln (1860)

"While photographs may not lie, liars may photograph."

Lewis Hine (1909)




General Grant in front of Troops (1864)




Mussolini in a Heroic Pose (1942)



1950: Doctored photo of Senator Tydings talking with Browder, the leader of the communist party, contributed to Tydings' electoral defeat



Gang of Four are removed (1976)



1989 composite of Oprah and Ann-Margret (without either's permission)




Photo from terrorist attack in 1997 in Hatshepsut, Egypt

Fonda Speaks To Vietnam Veterans At Anti-War Rally



Actress And Anti-War Activist Jane Fonda Speaks to a crowd of Vietnam Veterans as Activist and former Vietnam Vet John Kerry (LEFT) listens and prepares to speak next concerning the war in Vietnam (AP Photo)

Caption: "Actress and Anti-war activist Jane Fonda speaks to a crowd of Vietnam veterans, as activist and former Vietnam vet John Kerry listens and prepares to speak next concerning the war in Vietnam." (AP Photo)



Kerry at Rally for Peace 1971

Fonda at rally in 1972



2005: USA Today SNAFU



2006: Photo by Adnan Hajj of strikes on Lebanon (original on right) Later, all of Hajj's photos were removed from AP and a photo editor was fired.



2007 Retouching is "completely in line with industry standards"



The French Magazine Paris Match altered a photograph of French President Nicolas Sarkozy by removing some body fat. (2007)






Claimed Photo

Poster



Overlay

2007: Zhou Zhenglong claimed to take 71 photos of the nearly extinct South China tiger



Similar scandal in 2011 from Terje Helleso who won Swedish Env. Prot. award





(2012) A Russian newspaper distributed by a pro-Kremlin group printed a photograph showing blogger/activist Aleksei Navalny standing beside Boris A. Berezovsky, an exiled financier being sought by Russian police.






"Evidence" that Malaysian politician Jeffrey Wong Su En was knighted by the Queen (2010)



Cloning sand to remove shadow. Miguel Tovar – banned from AP, all his photos removed (2011)




Photo from Korean Central News Agency, determined to be composite (people don't appear wet) – was attempt to get sympathy for North Korea to get more international aid



2013: fake floors, counter, appliances digitally added for listing in Luis Ortiz's show "Million Dollar Listing New York"



A farmer from Hunan province, China was sentenced to 12 years in prison and fined 500,000 yuan after receiving 453,00 yuan (US\$73,000) in blackmail payments out of an attempted 9.47 million yuan. He had mailed to more than 200 officials pornographic photos into which he had inserted them using photo editing software. He threatened to publicize the photos unless he was paid. One of the victims claimed that he made the demanded payment before he "sensed later on that the man inside the photo was actually not me."



Nov 2014: Russian state media ran a story with "proof" that a Ukranian jet shot down the Malaysian airlines plane. Photo is composed of Google Earth imagery, Yandex maps, and a stock photo of a Boeing jet.

Detecting forgeries


- Work by Hany Farid and colleagues
- Method 1: 2D light from occluding contours



Estimating lighting direction

Method 1: 2D direction from occluding contour

- Provide at least 3 points on occluding contour (surface has 0 angle in Z direction)
- Estimate light direction from brightness



Estimating lighting direction



Estimating lighting direction

• Average error: 4.8 degrees




Method 2: Light from Eyes




Farid – "Seeing is not believing", IEEE Spectrum 2009

Estimating Lighting from Eyes



Method 3: Complex light with spherical harmonics

- Spherical harmonics parameterize complex lighting environment
- Same method as occluding contours, but need 9 points






Method 3: Complex light with spherical harmonics



Method 4: Demosaicking Prediction

- In demosaicking, RGB values are filled in based on surrounding measured values
- Filled in values will be correlated in a particular way for each camera
- Local tampering will destroy these correlations




Farid: "Photo Fakery and Forensics" 2009

@ 2000 How Stuff Works

Demosaicking prediction

- Upside: can detect many kinds of forgery
- Downside: need original resolution, uncompressed image

Error in pixel prediction from a linear interpolation




FFT of error in each window (periodic for untampered case)

Method 5: JPEG Ghosts

- JPEG compresses 8x8 blocks by quantizing DCT coefficients to some level
 - E.g., coefficient value is 23, quantization = 7, quantized value = 3, error = 23-21=2
- Resaving a JPEG at the same quantization will not cause error, but resaving at a lower or higher quantization generally will
 - Value = 21; quantization = 13; error = 5

Farid: "Photo Fakery and Forensics" 2009

• Original is saved at 85 quality, center square is cut out and compressed at 65 quality; then image is resaved at given qualities




Pixel error for image saved at various JPEG qualities

 If there is enough difference between the quality of the pasted region and the final saved quality, the pasted region can be detected with high accuracy

	$Q_1 - Q_0$					
size	0	5	10	15	20	25
200 imes 200	99.2	14.8	52.6	88.1	93.8	99.9
150 imes 150	99.2	14.1	48.5	83.9	91.9	99.8
100 imes 100	99.1	12.6	44.1	79.5	91.1	99.8
50 imes 50	99.3	5.4	27.9	58.8	77.8	97.7

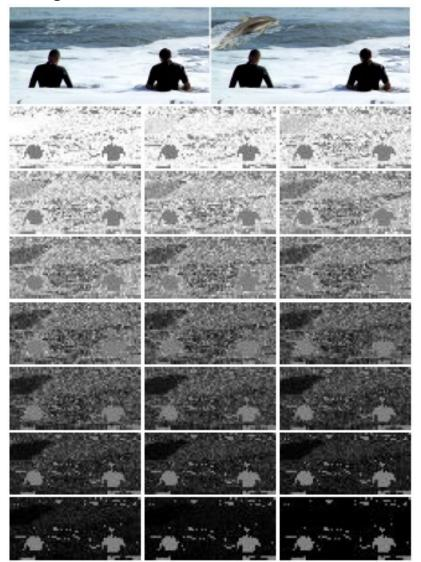
Table 2: JPEG ghost detection accuracy (%)



Pixel error for manipulated image saved at various JPEG qualities

original

manipulated



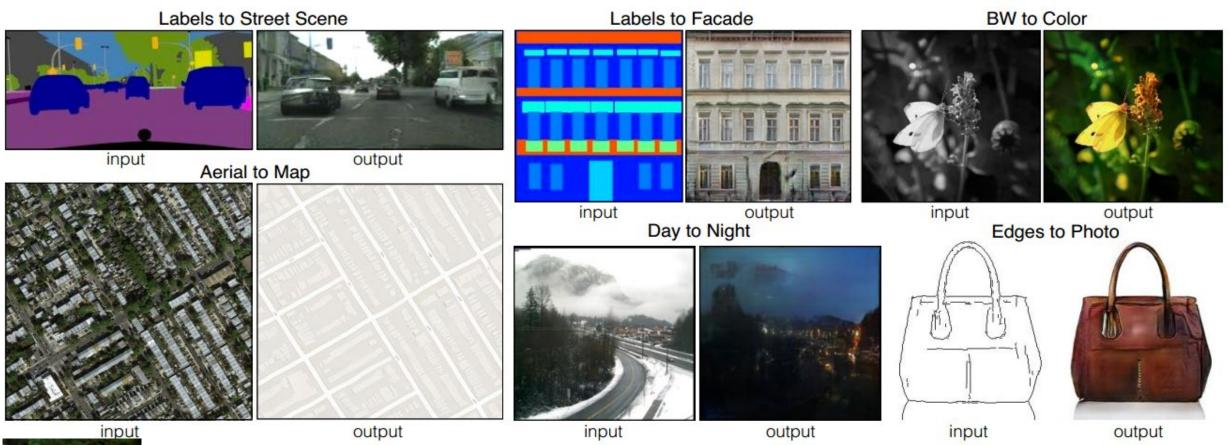
Pixel error for manipulated image saved at various JPEG qualities

Deep Fakes

https://journalistsresource.org/studies/society/ deepfake-technology-5-resources/

Slides adapted from Isola, Zhu

pix2pix: Image-to-Image Translation




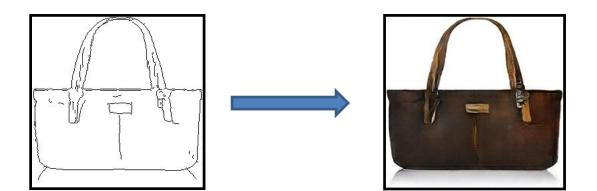



Image-to-image Translation with Conditional Adversarial Nets Phillip Isola, Jun-Yan Zhu, Tinghui Zhou, Alexei A. Efros. CVPR 2017

Image to image translation (pix2pix)


Train a conditional generator to translate from one image domain to another



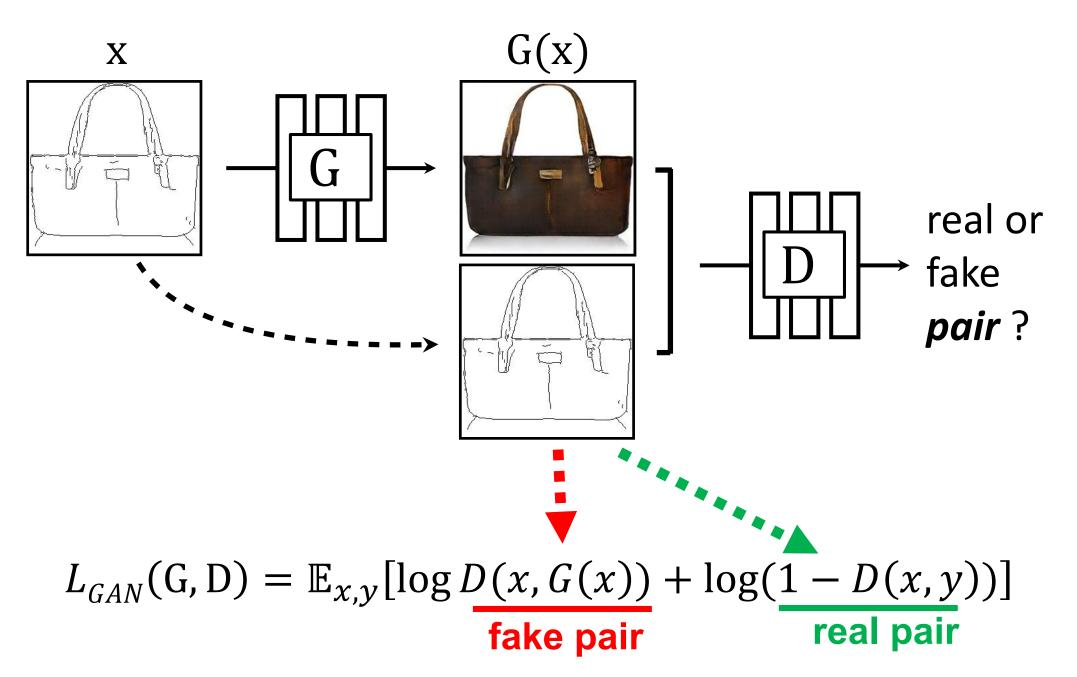
Objective 1: L1 Loss




L1 objective tends to produce slightly blurry results



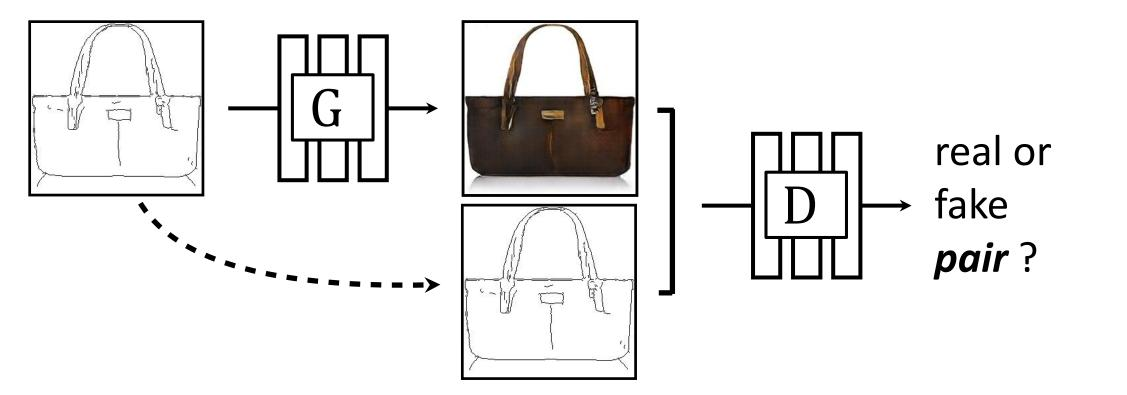
Objective 2: Paired Adversarial Loss



By itself, cGAN has some high texture artifacts




Combined Objective



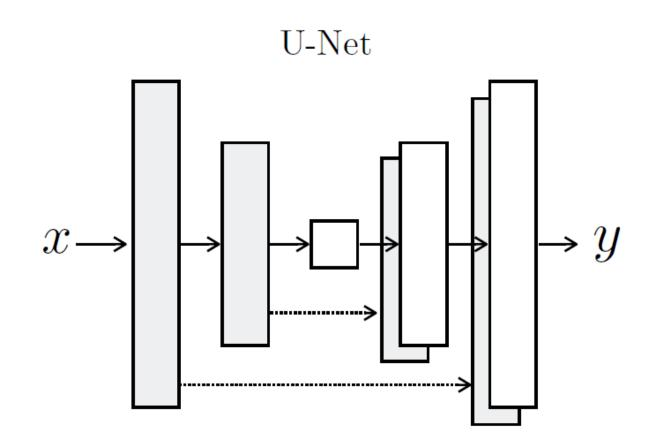
 $G^* = \min_{G} \max_{D} L_{GAN}(G, D) + \lambda L_1(G)$

Combined objective works best



Design Choices

U-Net Encoder/Decoder helps preserve detail




Design Choices

PatchGAN: Discriminator classifies NxN patches so that it focuses on details/texture that L1 loss doesn't capture

- NxN = 70x70 works well in experiments
- Average responses across patches

Sketches \rightarrow Images



Trained on Edges \rightarrow Images

Data from [Eitz, Hays, Alexa, 20

#edges2cats [Christopher Hesse] OUTPUT INPUT $\mathbf{\nabla}$ Dž pix2pix process @gods_tail INPUT OUTPUT @matthematician pix2pix D D process Vitaly Vidmirov @vvid Ivy Tasi

@ivymyt


https://affinelayer.com/pixsrv/



Data from [maps.google.com]



$\mathsf{BW} \to \mathsf{Color}$




Data from [Russakovsky et al. 2015]

Unpaired Image-to-Image Translation using Cycle-Consistent Adversarial Networks

ICCV 2017

Jun-Yan Zhu* Taesung Park* Phillip Isola Alexei A. Efros Berkeley AI Research (BAIR) laboratory, UC Berkeley

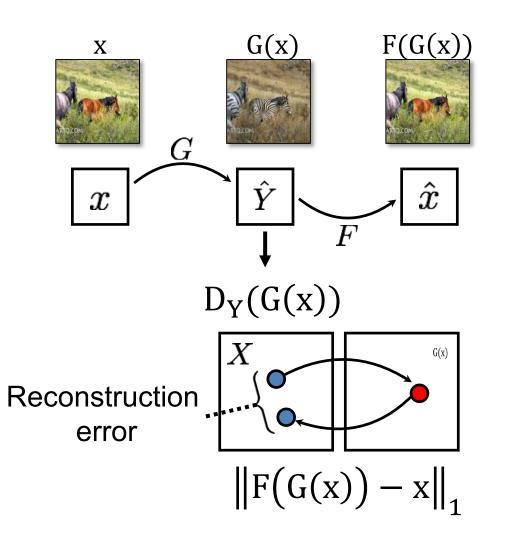


Cycle GAN

- Hard to get exact image domain translations for training, but easy to get unmatched sets of images
- Key idea: if you translate an image and then translate it back, you should get the original



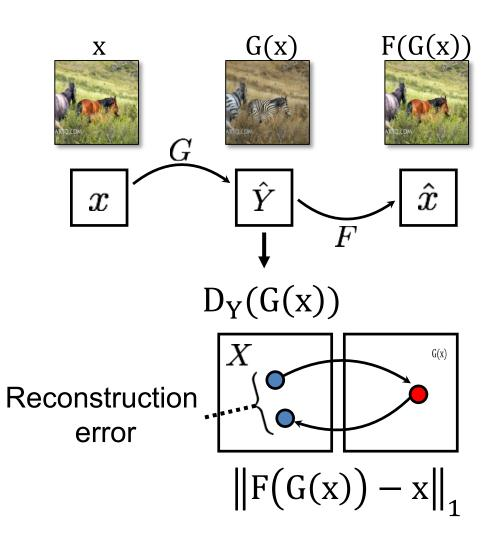
Cycle Consistency Loss



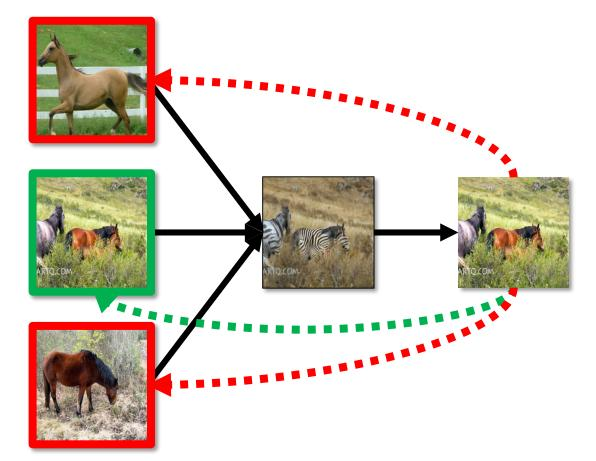
[Zhu*, Park*, Isola, and Efros, ICCV 2017]

Slide credit:Jun-Yan Zhu

Cycle Consistency Loss



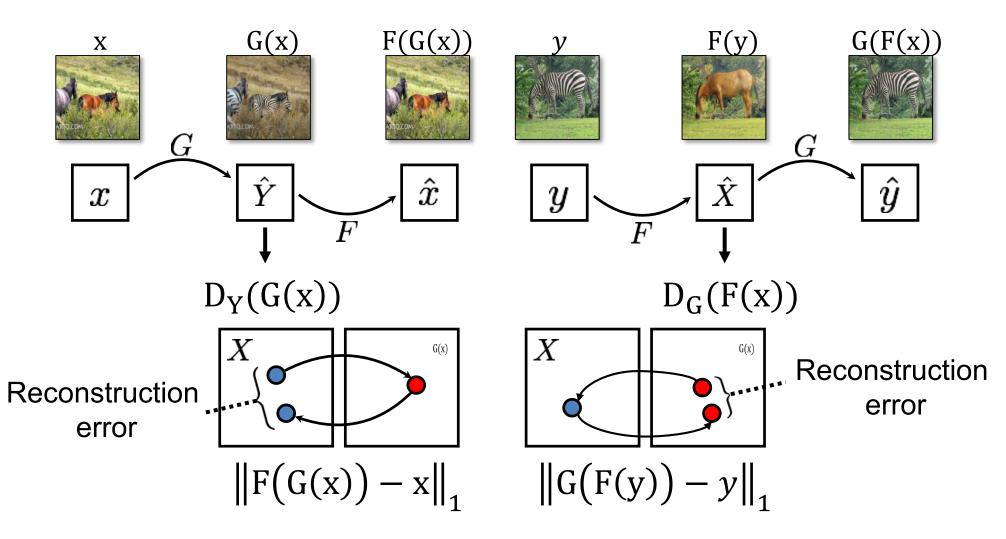
Sarge cycle loss



[Zhu*, Park*, Isola, and Efros, ICCV 2017]

Slide credit:Jun-Yan Zhu

Cycle Consistency Loss



[Zhu*, Park*, Isola, and Efros, ICCV 2017]

Slide credit:Jun-Yan Zhu

Cycle GAN: Full Objective

Produce images that look like each domain (according to discriminators) and complete a cycle

For L_{GAN} a squared loss is used instead of log loss

$$\mathcal{L}(G, F, D_X, D_Y) = \mathcal{L}_{\text{GAN}}(G, D_Y, X, Y) + \mathcal{L}_{\text{GAN}}(F, D_X, Y, X) + \lambda \mathcal{L}_{\text{cyc}}(G, F),$$

Collection Style Transfer




Photograph @ Alexei Efros


Ukiyo-e Cezanne

Van Gogh Monet

Results slides credit:Jun-Yan Zhu







Monet's paintings \rightarrow photos



Monet's paintings \rightarrow photos















CycleGAN Horse -> Zebra

https://youtu.be/9reHvktowLY





Everybody Dance Now

ICCV 2019 Caroline Chan^{*} Shiry Ginosar Tinghui Zhou[†] Alexei A. Efros

UC Berkeley


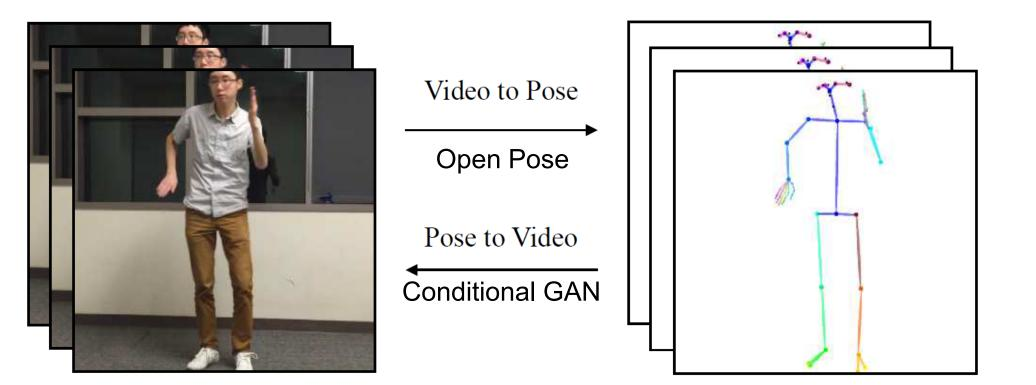
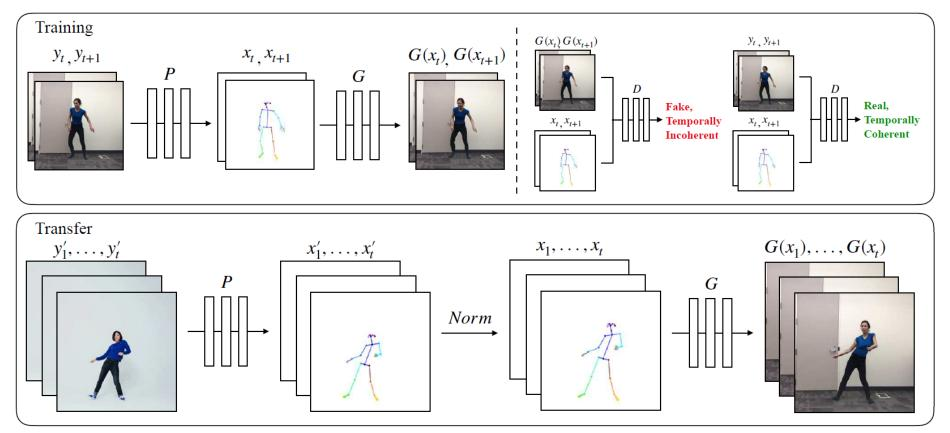


Figure 1: "**Do as I Do**" **motion transfer:** given a YouTube clip of a ballerina (top), and a video of a graduate student performing various motions, our method transfers the ballerina's performance onto the student (bottom). Video: https://youtu.be/mSaIrz8lM1U

Everybody Dance Now



Everybody Dance Now



- Optimize a body GAN, face GAN, and temporal smoothness
- Discriminator conditions on pose and previous image and uses a perceptual distance for loss

Everybody Dance Now Video

https://www.youtube.com/watch?v=PCBTZh41Ris

How to detect deep fakes?

• "Everybody dance now" provides a classifier to identify videos produced by their system

- Google is creating DeepFake data for researchers: <u>https://ai.googleblog.com/2019/09/contributing-</u> <u>data-to-deepfake-detection.html</u>
- Deep fake detection article: <u>https://nerdist.com/article/deepfake-detector/</u>

https://youtu.be/RoGHVI-w9bE

Summary

- Digital forgeries are an increasingly major problem as it becomes easier to fake images
- A variety of automatic and semi-automatic methods are available for detection of well-done forgeries
 - Checking lighting consistency
 - Checking demosaicking consistency (for high quality images)
 - Checking JPEG compression level consistency (for low quality images)
- "Deep fakes" have recently become effective, and deep fake detection is a hot research topic

Upcoming

• Next: How the Kinect Works

• After that: Computational Cameras